INTERNATIONAL MONETARY FUND

VORLD ECONOMIC OUTLOOK UPDATE

Inflation Peaking amid Low Growth





WORLD ECONOMIC OUTLOOK UPDATE

Inflation Peaking amid Low Growth

- Global growth is projected to fall from an estimated 3.4 percent in 2022 to 2.9 percent in 2023, then rise to 3.1 percent in 2024. The forecast for 2023 is 0.2 percentage point higher than predicted in the October 2022 World Economic Outlook (WEO) but below the historical (2000–19) average of 3.8 percent. The rise in central bank rates to fight inflation and Russia's war in Ukraine continue to weigh on economic activity. The rapid spread of COVID-19 in China dampened growth in 2022, but the recent reopening has paved the way for a faster-than-expected recovery. Global inflation is expected to fall from 8.8 percent in 2022 to 6.6 percent in 2023 and 4.3 percent in 2024, still above pre-pandemic (2017–19) levels of about 3.5 percent.
- The balance of risks remains tilted to the downside, but adverse risks have moderated since the October 2022 WEO. On the upside, a stronger boost from pent-up demand in numerous economies or a faster fall in inflation are plausible. On the downside, severe health outcomes in China could hold back the recovery, Russia's war in Ukraine could escalate, and tighter global financing conditions could worsen debt distress. Financial markets could also suddenly reprice in response to adverse inflation news, while further geopolitical fragmentation could hamper economic progress.
- In most economies, amid the cost-of-living crisis, the priority remains achieving sustained disinflation. With tighter monetary conditions and lower growth potentially affecting financial and debt stability, it is necessary to deploy macroprudential tools and strengthen debt restructuring frameworks. Accelerating COVID-19 vaccinations in China would safeguard the recovery, with positive cross-border spillovers. Fiscal support should be better targeted at those most affected by elevated food and energy prices, and broad-based fiscal relief measures should be withdrawn. Stronger multilateral cooperation is essential to preserve the gains from the rules-based multilateral system and to mitigate climate change by limiting emissions and raising green investment.

Forces Shaping the Outlook

JAN

2023

The global fight against inflation, Russia's war in Ukraine, and a resurgence of COVID-19 in China weighed on global economic activity in 2022, and the first two factors will continue to do so in 2023.

Despite these headwinds, real GDP was surprisingly strong in the third quarter of 2022 in numerous economies, including the United States, the euro area, and major emerging market and developing economies. The sources of these surprises were in many cases domestic: stronger-than-expected private consumption and investment amid tight labor markets and greater-than-anticipated fiscal support. Households spent more to satisfy pent-up demand, particularly on services, partly by drawing down their stock of savings as economies reopened. Business investment rose to meet demand. On the supply side, easing bottlenecks and declining transportation costs reduced pressures on input prices and allowed for a rebound in previously constrained sectors, such as motor vehicles. Energy markets have adjusted faster than expected to the shock from Russia's invasion of Ukraine.

In the fourth quarter of 2022, however, this uptick is estimated to have faded in most—though not all—major economies. US growth remains stronger than expected, with consumers continuing to spend from their stock of savings (the personal saving *rate* is at its lowest in more than 60 years, except for July 2005), unemployment near historic lows, and plentiful job opportunities. But elsewhere, high-frequency activity indicators (such as business and consumer sentiment, purchasing manager surveys, and mobility indicators) generally point to a slowdown.

COVID-19 deepens China's slowdown. Economic activity in China slowed in the fourth quarter amid multiple large COVID-19 outbreaks in Beijing and other densely populated localities. Renewed lockdowns accompanied the outbreaks until the relaxation of COVID-19 restrictions in November and December, which paved the way for a full reopening. Real estate investment continued to contract, and developer restructuring is proceeding slowly, amid the lingering property market crisis. Developers have yet to deliver on a large backlog of presold housing, and downward pressure is building on house prices (so far limited by home price floors). The authorities have responded with additional monetary and fiscal policy easing, new vaccination targets for the elderly, and steps to support the completion of unfinished real estate projects. However, consumer and business sentiment remained subdued in late 2022. China's slowdown has reduced global trade growth and international commodity prices.

Monetary policy starts to bite. Signs are apparent that monetary policy tightening is starting to cool demand and inflation, but the full impact is unlikely to be realized before 2024. Global headline inflation appears to have peaked in the third quarter of 2022 (Figure 1). Prices of fuel and nonfuel commodities have declined, lowering headline inflation, notably in the United States, the euro area, and Latin America. But underlying (core) inflation has not yet peaked in most economies and remains well above pre-pandemic levels. It has persisted amid second-round effects from earlier cost shocks and tight labor markets with robust wage growth as consumer demand has remained resilient. Medium-term inflation expectations generally remain anchored, but some gauges are up. These developments have caused central banks to raise rates faster than expected, especially in the United States and the euro area, and to signal that rates will stay elevated for longer. Core inflation is declining in some economies that have completed their tightening cycle-such as Brazil. Financial markets are displaying high sensitivity to inflation news, with equity markets rising following recent releases of lower inflation data in anticipation of interest rate cuts (Box 1), despite central banks' communicating their resolve to tighten policy further. With the peak in US headline inflation and an acceleration in

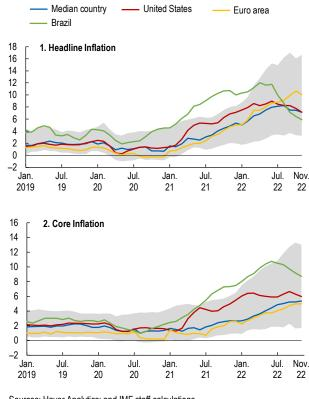


Figure 1. Twin Peaks? Headline and Core Inflation

(Percent, year over year)

Sources: Haver Analytics; and IMF staff calculations. Note: The figure shows the developments in headline and core inflation across 18 advanced economies and 17 emerging market and developing economies. Core inflation is the change in prices for goods and services, but excluding those for food and energy (or the closest available measure). For the euro area (and other European countries for which the data are available), energy, food, alcohol, and tobacco are excluded. The gray bands depict the 10th to 90th percentiles of inflation across economies.

rate hikes by several non-US central banks, the dollar has weakened since September but remains significantly stronger than a year ago.

Winter comes to Europe. European economic growth in 2022 was more resilient than expected in the face of the large negative terms-of-trade shock from the war in Ukraine. This resilience—which is

WORLD ECONOMIC OUTLOOK UPDATE, JANUARY 2023

visible in consumption and investment data for the third quarter—partly reflects government support of about 1.2 percent of European Union GDP (net budgetary cost) to households and firms hit by the energy crisis, as well as dynamism from economies reopening. Gas prices have declined by more than expected amid higher non-Russian pipeline and liquefied natural gas flows, compression of demand for gas, and a warmer-than-usual winter. However, the boost from reopening appears to be fading. High-frequency indicators for the fourth quarter suggest that the manufacturing and services sectors are contracting. Consumer confidence and business sentiment have worsened. With inflation at about 10 percent or above in several euro area countries and the United Kingdom, household budgets remain stretched. The accelerated pace of rate increases by the Bank of England and the European Central Bank is tightening financial conditions and cooling demand in the housing sector and beyond.

The Forecast

Growth Bottoming Out

Global growth, estimated at 3.4 percent in 2022, is projected to fall to 2.9 percent in 2023 before rising to 3.1 percent in 2024 (Table 1). Compared with the October forecast, the estimate for 2022 and the forecast for 2023 are both higher by about 0.2 percentage point, reflecting positive surprises and greater-than-expected resilience in numerous economies. Negative growth in global GDP or global GDP per capita—which often happens when there is a global recession—is not expected. Nevertheless, global growth projected for 2023 and 2024 is below the historical (2000–19) annual average of 3.8 percent.

The forecast of low growth in 2023 reflects the rise in central bank rates to fight inflation especially in advanced economies—as well as the war in Ukraine. The decline in growth in 2023 from 2022 is driven by advanced economies; in emerging market and developing economies, growth is estimated to have bottomed out in 2022. Growth is expected to pick up in China with the full reopening in 2023. The expected pickup in 2024 in both groups of economies reflects gradual recovery from the effects of the war in Ukraine and subsiding inflation. Following the path of global demand, world trade growth is expected to decline in 2023 to 2.4 percent, despite an easing of supply bottlenecks, before rising to 3.4 percent in 2024.

These forecasts are based on a number of assumptions, including on fuel and nonfuel commodity prices, which have generally been revised down since October, and on interest rates, which have been revised up. In 2023, oil prices are projected to fall by about 16 percent, while nonfuel commodity prices are expected to fall by, on average, 6.3 percent. Global interest rate assumptions are revised up, reflecting intensified actual and signaled policy tightening by major central banks since October.

For *advanced economies*, growth is projected to decline sharply from 2.7 percent in 2022 to 1.2 percent in 2023 before rising to 1.4 percent in 2024, with a downward revision of 0.2 percentage point for 2024. About 90 percent of advanced economies are projected to see a decline in growth in 2023.

• In the *United States*, growth is projected to fall from 2.0 percent in 2022 to 1.4 percent in 2023 and 1.0 percent in 2024. With growth rebounding in the second half of 2024, growth in 2024 will be faster than in 2023 on a fourth-quarter-over-fourth-quarter basis, as in most advanced

economies. There is a 0.4 percentage point upward revision for annual growth in 2023, reflecting carryover effects from domestic demand resilience in 2022, but a 0.2 percentage point downward revision of growth in 2024 due to the steeper path of Federal Reserve rate hikes, to a peak of about 5.1 percent in 2023.

- Growth in the *euro area* is projected to bottom out at 0.7 percent in 2023 before rising to 1.6 percent in 2024. The 0.2 percentage point upward revision to the forecast for 2023 reflects the effects of faster rate hikes by the European Central Bank and eroding real incomes, offset by the carryover from the 2022 outturn, lower wholesale energy prices, and additional announcements of fiscal purchasing power support in the form of energy price controls and cash transfers.
- Growth in the *United Kingdom* is projected to be -0.6 percent in 2023, a 0.9 percentage point downward revision from October, reflecting tighter fiscal and monetary policies and financial conditions and still-high energy retail prices weighing on household budgets.
- Growth in *Japan* is projected to rise to 1.8 percent in 2023, with continued monetary and fiscal policy support. High corporate profits from a depreciated yen and earlier delays in implementing previous projects will support business investment. In 2024, growth is expected to decline to 0.9 percent as the effects of past stimulus dissipate.

For *emerging market and developing economies*, growth is projected to rise modestly, from 3.9 percent in 2022 to 4.0 percent in 2023 and 4.2 percent in 2024, with an upward revision of 0.3 percentage point for 2023 and a downward revision of 0.1 percentage point for 2024. About half of emerging market and developing economies have lower growth in 2023 than in 2022.

- Growth in *emerging and developing Asia* is expected to rise in 2023 and 2024 to 5.3 percent and 5.2 percent, respectively, after the deeper-than-expected slowdown in 2022 to 4.3 percent attributable to China's economy. *China*'s real GDP slowdown in the fourth quarter of 2022 implies a 0.2 percentage point downgrade for 2022 growth to 3.0 percent—the first time in more than 40 years with China's growth below the global average. Growth in China is projected to rise to 5.2 percent in 2023, reflecting rapidly improving mobility, and to fall to 4.5 percent in 2024 before settling at below 4 percent over the medium term amid declining business dynamism and slow progress on structural reforms. Growth in *India* is set to decline from 6.8 percent in 2022 to 6.1 percent in 2023 before picking up to 6.8 percent in 2024, with resilient domestic demand despite external headwinds. Growth in the *ASEAN-5* countries (*Indonesia, Malaysia, Philippines, Singapore, Thailand*) is similarly projected to slow to 4.3 percent in 2023 and then pick up to 4.7 percent in 2024.
- Growth in *emerging and developing Europe* is projected to have bottomed out in 2022 at 0.7 percent and, since the October forecast, has been revised up for 2023 by 0.9 percentage point to 1.5 percent. This reflects a smaller economic contraction in *Russia* in 2022 (estimated at -2.2 percent compared with a predicted -3.4 percent) followed by modestly positive growth in 2023. At the current oil price cap level of the Group of Seven, Russian crude oil export volumes are not expected to be significantly affected, with Russian trade continuing to be redirected from sanctioning to non-sanctioning countries.
- In *Latin America and the Caribbean*, growth is projected to decline from 3.9 percent in 2022 to 1.8 percent in 2023, with an upward revision for 2023 of 0.1 percentage point since October. The forecast revision reflects upgrades of 0.2 percentage point for *Brazil* and 0.5 percentage point for *Mexico* due to unexpected domestic demand resilience, higher-than-expected growth in

major trading partner economies, and in Brazil, greater-than-expected fiscal support. Growth in the region is projected to rise to 2.1 percent in 2024, although with a downward revision of 0.3 percentage point, reflecting tighter financial conditions, lower prices of exported commodities, and downward revisions to trading partner growth.

- Growth in the *Middle East and Central Asia* is projected to decline from 5.3 percent in 2022 to 3.2 percent in 2023, with a downward revision of 0.4 percentage point since October, mainly attributable to a steeper-than-expected growth slowdown in *Saudi Arabia*, from 8.7 percent in 2022 (which was stronger than expected by 1.1 percentage points) to 2.6 percent in 2023, with a negative revision of 1.1 percentage points. The downgrade for 2023 reflects mainly lower oil production in line with an agreement through OPEC+ (Organization of the Petroleum Exporting Countries, including Russia and other non-OPEC oil exporters), while non-oil growth is expected to remain robust.
- In *sub-Saharan Africa*, growth is projected to remain moderate at 3.8 percent in 2023 amid prolonged fallout from the COVID-19 pandemic, although with a modest upward revision since October, before picking up to 4.1 percent in 2024. The small upward revision for 2023 (0.1 percentage point) reflects *Nigeria*'s rising growth in 2023 due to measures to address insecurity issues in the oil sector. In *South Africa*, by contrast, after a COVID-19 reopening rebound in 2022, projected growth more than halves in 2023, to 1.2 percent, reflecting weaker external demand, power shortages, and structural constraints.

Inflation Peaking

About 84 percent of countries are expected to have lower headline (consumer price index) inflation in 2023 than in 2022. Global inflation is set to fall from 8.8 percent in 2022 (annual average) to 6.6 percent in 2023 and 4.3 percent in 2024—above pre-pandemic (2017–19) levels of about 3.5 percent. The projected disinflation partly reflects declining international fuel and nonfuel commodity prices due to weaker global demand. It also reflects the cooling effects of monetary policy tightening on underlying (core) inflation, which globally is expected to decline from 6.9 percent in the fourth quarter of 2022 (year over year) to 4.5 percent by the fourth quarter of 2023. Still, disinflation will take time: by 2024, projected annual average headline and core inflation will, respectively, still be above pre-pandemic levels in 82 percent and 86 percent of economies.

In *advanced economies*, annual average inflation is projected to decline from 7.3 percent in 2022 to 4.6 percent in 2023 and 2.6 percent in 2024—above target in several cases. In *emerging market and developing economies*, projected annual inflation declines from 9.9 percent in 2022 to 8.1 percent in 2023 and 5.5 percent in 2024, above the 4.9 percent pre-pandemic (2017–19) average. In *low-income developing countries*, inflation is projected to moderate from 14.2 percent in 2022 to 8.6 percent in 2024—still high, but close to the pre-pandemic average.

Risks to the Outlook

The balance of risks to the global outlook remains tilted to the downside, with scope for lower growth and higher inflation, but adverse risks have moderated since the October 2022 *World Economic Outlook*.

Table 1. Overview of the World Economic Outlook Projections

(Percent change, unless noted otherwise)

	Year over Year									
			Projections			Difference from October 2022 WEO Projections 1/		Q4 over Q4 2/		
		Estimate						Estimate	Projections	
	2021	2022	2023	2024		2023	2024	2022	2023	2024
World Output	6.2	3.4	2.9	3.1		0.2	-0.1	1.9	3.2	3.0
Advanced Economies	5.4	2.7	1.2	1.4		0.1	-0.2	1.3	1.1	1.6
United States	5.9	2.0	1.4	1.0		0.4	-0.2	0.7	1.0	1.3
Euro Area	5.3	3.5	0.7	1.6		0.2	-0.2	1.9	0.5	2.1
Germany	2.6	1.9	0.1	1.4		0.4	-0.1	1.4	0.0	2.3
France	6.8	2.6	0.7	1.6		0.0	0.0	0.5	0.9	1.8
Italy	6.7	3.9	0.6	0.9		0.8	-0.4	2.1	0.1	1.0
Spain	5.5	5.2	1.1	2.4		-0.1	-0.2	2.1	1.3	2.8
Japan	2.1	1.4	1.8	0.9		0.2	-0.4	1.7	1.0	1.0
United Kingdom	7.6	4.1	-0.6	0.9		-0.9	0.3	0.4	-0.5	1.8
Canada	5.0	3.5	1.5	1.5		0.0	-0.1	2.3	1.2	1.9
Other Advanced Economies 3/	5.3	2.8	2.0	2.4		-0.3	-0.2	1.4	2.1	2.2
Emerging Market and Developing Economies	6.7	3.9	4.0	4.2		0.3	-0.1	2.5	5.0	4.1
Emerging and Developing Asia	7.4	4.3	5.3	5.2		0.4	0.0	3.4	6.2	4.9
China	8.4	3.0	5.2	4.5		0.4	0.0	2.9	5.9	4.1
India 4/	8.7	6.8	6.1	4.J 6.8		0.0	0.0	4.3	7.0	7.1
Emerging and Developing Europe	6.9	0.7	1.5	2.6		0.9	0.1	-2.0	3.5	2.8
Russia	4.7	-2.2	0.3	2.1		2.6	0.6	-4.1	1.0	2.0
Latin America and the Caribbean	7.0	3.9	1.8	2.1		0.1	-0.3	2.6	1.9	1.9
Brazil	5.0	3.1	1.2	1.5		0.2	-0.4	2.8	0.8	2.2
Mexico	4.7	3.1	1.7	1.6		0.5	-0.2	3.7	1.1	1.9
Middle East and Central Asia	4.5	5.3	3.2	3.7		-0.4	0.2			
Saudi Arabia	3.2	8.7	2.6	3.4		-1.1	0.5	4.6	2.7	3.5
Sub-Saharan Africa	4.7	3.8	3.8	4.1		0.1	0.0			
Nigeria	3.6	3.0	3.2	2.9		0.2	0.0	2.6	3.1	2.9
South Africa	4.9	2.6	1.2	1.3		0.1	0.0	3.0	0.5	1.8
Memorandum										
World Growth Based on Market Exchange Rates	6.0	3.1	2.4	2.5		0.3	-0.1	1.7	2.5	2.5
European Union	5.5	3.7	0.7	1.8		0.0	-0.3	1.8	1.2	2.0
ASEAN-5 5/	3.8	5.2	4.3	4.7		-0.2	-0.2	3.7	5.7	4.0
Middle East and North Africa	4.1	5.4	3.2	3.5		-0.4	0.2			
Emerging Market and Middle-Income Economies	7.0	3.8	4.0	4.1		0.4	0.0	2.5	5.0	4.1
Low-Income Developing Countries	4.1	4.9	4.9	5.6		0.0	0.1			
1 5										
World Trade Volume (goods and services) 6/	10.4	5.4	2.4	3.4		-0.1	-0.3		•••	
Advanced Economies	9.4	6.6	2.3	2.7		0.0	-0.4			
Emerging Market and Developing Economies	12.1	3.4	2.6	4.6		-0.3	0.0			
Commodity Prices										
Oil 7/	65.8	39.8	-16.2	-7.1		-3.3	-0.9	11.2	-9.8	-5.9
Nonfuel (average based on world commodity import weights)	26.4	7.0	-6.3	-0.4		-0.1	0.3	-2.0	1.4	-0.2
World Consumer Prices 8/	4.7	8.8	6.6	4.3		0.1	0.2	9.2	5.0	3.5
Advanced Economies 9/	3.1	7.3	4.6	2.6		0.2	0.2	7.8	3.1	2.3
Emerging Market and Developing Economies 8/	5.9	9.9	8.1	5.5		0.0	0.2	10.4	6.6	4.5

Note: Real effective exchange rates are assumed to remain constant at the levels prevailing during October 26, 2022-November 23, 2022. Economies are listed on the basis of economic size. The aggregated quarterly data are seasonally adjusted. WEO = World Economic Outlook.

1/ Difference based on rounded figures for the current and October 2022 WEO forecasts. Countries whose forecasts have been updated relative to October 2022 WEO forecasts account for approximately 90 percent of world GDP measured at purchasing-power-parity weights. 2/ For World Output (Emerging Market and Developing Economies), the quarterly estimates and projections account for approximately 90 percent (80 percent) of annual world (emerging market and developing

economies) output at purchasing-power-parity weights. 3/ Excludes the Group of Seven (Canada, France, Germany, Italy, Japan, United Kingdom, United States) and euro area countries. 4/ For India, data and projections are presented on a fiscal year basis, with FY 2022/23 (starting in April 2022) shown in the 2022 column. India's growth projections are 5.4 percent in 2023 and 6.8 percent in 2024 based on calendar year. 5/ Indonesia, Malaysia, Philippines, Singapore, Thailand.

6/ Simple average of growth rates for export and import volumes (goods and services). 7/ Simple average of prices of UK Brent, Dubai Fateh, and West Texas Intermediate crude oil. The average assumed price of oil in US dollars a barrel, based on futures markets (as of November 29, 2022), is \$81.13 in 2023 and \$75.36 in 2024.

of Exclusion rate for the euro area is 5.7% in 2023 and 3.3% in 2024, that for Japan is 2.8% in 2023 and 2.0% in 2024, and that for the United States is 4.0% in 2023 and 2.2% in 2024.

Upside risks—Plausible upside risks include more favorable surprises to domestic spending—as in the third quarter of 2022—which, however, would increase inflation further. At the same time, there is room for an upside scenario with lower-than-expected inflation and less monetary tightening:

Pent-up demand boost: Fueled by the stock of excess private savings from the pandemic fiscal • support and, in many cases, still-tight labor markets and solid wage growth, pent-up demand remains an upside risk to the growth outlook. In some advanced economies, recent data show that households are still on net adding to their stock of excess savings (as in some euro area countries and the United Kingdom) or have ample savings left (as in the United States). This leaves scope for a further boost to consumption-particularly of services, including tourism.

However, the boost to demand could stoke core inflation, leading to even tighter monetary policies and a stronger-than-expected slowdown later on. Pent-up demand could also fuel a stronger rebound in China.

• *Faster disinflation:* An easing in labor market pressures in some advanced economies due to falling vacancies could cool wage inflation without necessarily increasing unemployment. A sharp fall in the prices of goods, as consumers shift back to services, could further push down inflation. Such developments could imply a "softer" landing with less monetary tightening.

Downside risks—Numerous downside risks continue to weigh on the global outlook, lowering growth while, in a number of cases, adding further to inflation:

- *China's recovery stalling:* Amid still-low population immunity levels and insufficient hospital capacity, especially outside the major urban areas, significant health consequences could hamper the recovery. A deepening crisis in the real estate market remains a major source of vulnerability, with risks of widespread defaults by developers and resulting financial sector instability. Spillovers to the rest of the world would operate primarily through lower demand and potentially renewed supply chain problems.
- *War in Ukraine escalating:* An escalation of the war in Ukraine remains a major source of vulnerability, particularly for Europe and lower-income countries. Europe is facing lower-thananticipated gas prices, having stored enough gas to make shortages unlikely this winter. However, refilling storage with much-diminished Russian flows will be challenging ahead of next winter, particularly if it is a very cold one and China's energy demand picks up, causing price spikes. A possible increase in food prices from a failed extension of the Black Sea grain initiative would put further pressure on lower-income countries that are experiencing food insecurity and have limited budgetary room to cushion the impact on households and businesses. With elevated food and fuel prices, social unrest may increase.
- *Debt distress:* Since October, sovereign spreads for emerging market and developing economies have modestly declined on the back of an easing in global financial conditions (Box 1) and dollar depreciation. About 15 percent of low-income countries are estimated to be in debt distress, with an additional 45 percent at high risk of debt distress and about 25 percent of emerging market economies also at high risk. The combination of high debt levels from the pandemic, lower growth, and higher borrowing costs exacerbates the vulnerability of these economies, especially those with significant near-term dollar financing needs.
- *Inflation persisting:* Persistent labor market tightness could translate into stronger-than-expected wage growth. Higher-than-expected oil, gas, and food prices from the war in Ukraine or from a faster rebound in China's growth could again raise headline inflation and pass through into underlying inflation. Such developments could cause inflation expectations to de-anchor and require an even tighter monetary policy.
- *Sudden financial market repricing:* A premature easing in financial conditions in response to lower headline inflation data could complicate anti-inflation policies and necessitate additional monetary tightening. For the same reason, unfavorable inflation data releases could trigger sudden repricing of assets and increase volatility in financial markets. Such movements could strain liquidity and the functioning of critical markets, with ripple effects on the real economy.
- Geopolitical fragmentation: The war in Ukraine and the related international sanctions aimed at
- pressuring Russia to end hostilities are splitting the world economy into blocs and reinforcing earlier geopolitical tensions, such as those associated with the US-China trade dispute.

Fragmentation could intensify—with more restrictions on cross-border movements of capital, workers, and international payments—and could hamper multilateral cooperation on providing global public goods.¹ The costs of such fragmentation are especially high in the short term, as replacing disrupted cross-border flows takes time.

Policy Priorities

Securing global disinflation: For most economies, the priority remains achieving a sustained reduction in inflation toward target levels. Raising real policy rates and keeping them above their neutral levels until underlying inflation is clearly declining would ward off risks of inflation expectations deanchoring. Clear central bank communication and appropriate reactions to shifts in the data will help keep inflation expectations anchored and lessen wage and price pressures. Central banks' balance sheets will need to be unwound carefully, amid market liquidity risks. Gradual and steady fiscal tightening would contribute to cooling demand and limit the burden on monetary policy in the fight against inflation. In countries where output remains below potential and inflation is in check, maintaining monetary and fiscal accommodation may be appropriate.

Containing the reemergence of COVID-19: Addressing the ongoing pandemic requires coordinated efforts to boost vaccination and medicine access in countries where coverage remains low as well as the deployment of pandemic preparedness measures—including a global push toward sequencing and sharing data. In *China*, focusing vaccination efforts on vulnerable groups and maintaining sufficiently high coverage of boosters and antiviral medicines would minimize the risks of severe health outcomes and safeguard the recovery, with favorable cross-border spillovers.

Ensuring financial stability: Depending on country circumstances, macroprudential tools can be used to tackle pockets of elevated financial sector vulnerabilities. Monitoring housing sector developments and conducting stress tests in economies where house prices have increased significantly over the past few years are warranted. In *China*, central government action to resolve the property crisis and reduce the risk of spillovers to financial stability and growth is a priority, including by strengthening temporary mechanisms to protect presale homebuyers from the risk of non-delivery and by restructuring troubled developers. Globally, financial sector regulations introduced after the global financial crisis have contributed to the resilience of banking sectors throughout the pandemic, but there is a need to address data and supervisory gaps in the less-regulated nonbank financial sector, where risks may have built up inconspicuously. Recent turmoil in the crypto space also highlights the urgent need to introduce common standards and reinforce oversight of crypto assets.

Restoring debt sustainability: Lower growth and higher borrowing costs have raised public debt ratios in several economies. Where debt is unsustainable, implementing restructuring or reprofiling early on as part of a package of reforms (including fiscal consolidation and growth-enhancing supply-side reforms) can avert the need for more disruptive adjustment later.

Supporting the vulnerable: The surge in global energy and food prices triggered a cost-of-living crisis. Governments acted swiftly with support to households and firms, which helped cushion effects on growth and at times limited the pass-through from energy prices to headline inflation through price

¹ See "Geo-Economic Fragmentation and the Future of Multilateralism," IMF Staff Discussion Note 2023/001.

WORLD ECONOMIC OUTLOOK UPDATE, JANUARY 2023

controls. The temporary and broad-based measures are becoming increasingly costly and should be withdrawn and replaced by targeted approaches. Preserving the energy price signal will encourage a reduction in energy consumption and limit the risks of shortages. Targeting can be achieved through social safety nets such as cash transfers to eligible households based on income or demographics or by transfers through electricity companies based on past energy consumption. Subsidies should be temporary and offset by revenue-generating measures, including one-time solidarity taxes on highincome households and companies, where appropriate.

Reinforcing supply: Supply-side policies could address the key structural factors impeding growth including market power, rent seeking, rigid regulation and planning, and inefficient education—and could help build resilience, reduce bottlenecks, and alleviate price pressures. A concerted push for investment along the supply chain of green energy technologies would bolster energy security and help advance progress on the green transition.

Strengthening multilateral cooperation—Urgent action is needed to limit the risks stemming from geopolitical fragmentation and to ensure cooperation on fundamental areas of common interest:

- Restraining the pandemic: Global coordination is needed to resolve bottlenecks in the global distribution of vaccines and treatments. Public support for the development of new vaccine technologies and the design of systematic responses to future epidemics also remains essential.
- Addressing debt distress: Progress has been made for countries that requested debt treatment under the Group of Twenty's Common Framework initiative, and more will be needed to strengthen it. It is also necessary to agree on mechanisms to resolve debt in a broader set of economies, including middle-income countries that are not eligible under the Common Framework. Non-Paris Club and private creditors have a crucial role to play in ensuring coordinated, effective, and timely debt resolution processes.
- *Strengthening global trade:* Strengthening the global trading system would address risks associated with trade fragmentation. This can be achieved by rolling back restrictions on food exports and other essential items such as medicine, upgrading World Trade Organization (WTO) rules in critical areas such as agricultural and industrial subsidies, concluding and implementing new WTO-based agreements, and fully restoring the WTO dispute settlement system.
- Using the global financial safety net: With the cascading of shocks to the global economy, using the global financial safety net to its fullest extent is appropriate, including by proactively utilizing the IMF's precautionary financial arrangements and channeling aid from the international community to low-income countries facing shocks.
- *Speeding the green transition:* To meet governments' climate change goals, it is necessary to swiftly implement credible mitigation policies. International coordination on carbon pricing or equivalent policies would facilitate faster decarbonization. Global cooperation is needed to build resilience to climate shocks, including through aid to vulnerable countries.

BOX 1. GLOBAL FINANCIAL STABILITY UPDATE

Overall, financial stability risks remain elevated as investors reassess their inflation and monetary policy outlook. Global financial conditions have eased somewhat since the October 2022 Global Financial Stability Report, driven largely by changing market expectations regarding the interest rate cycle (Figure 1.1). While the expected peak in policy rates—the *terminal* rate—has risen, markets now also expect the subsequent fall in rates will be significantly faster, and further, than what was forecast in October (Figure 1.2). As a result, global bond yields have recently declined, corporate spreads have tightened, and equity markets have rebounded. That said, central banks are likely to continue to tighten monetary policy to fight inflation, and concerns that this restrictive stance could tip the economy into a recession have increased in major advanced economies.

Slowing aggregate demand and weaker-than-expected inflation prints in some major advanced economies have prompted investors' anticipation of a further reduction in the pace of future policy rate hikes. Corporate earnings forecasts have been cut due to headwinds from slowing demand, and margins have contracted across most regions. In addition, survey-based probabilities of recession have been increasing, particularly in the United States and Europe.

However, upside risks to the inflation outlook remain. Despite the recent moderation in headline inflation, core inflation remains stubbornly high across most regions, labor markets are still tight, energy prices remain pressured by Russia's ongoing war in Ukraine, and supply chain disruptions may reappear. To keep these risks in check, financial conditions will likely need to tighten further. If not, central banks may need to increase policy rates even more in order to achieve their inflation objectives.

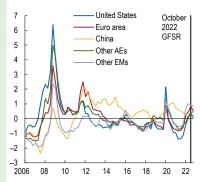
Given the tension between rising recession risks and monetary policy uncertainty, markets have seen significant volatility. While many central banks in advanced economies have stepped

down the size of hikes, they have also explicitly stated they will need

to keep rates higher, for a longer period of time, to tamp down inflation. Risk assets could face significant declines if earnings retrench further or if investors reassess their outlook for monetary policy given central bank communications. Globally, the partial reversal of the dollar rally has contributed to recent easing due to improved risk appetite, and some emerging market central banks have paused tightening amid tentative signs that inflation may have peaked.

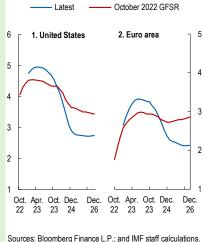
Financial market volatility is expected to remain elevated and could be exacerbated by poor market liquidity. For some asset classes (such as US Treasuries), liquidity has deteriorated to the March 2020 lows of the COVID-19 pandemic. With the process of central bank balance sheet reduction (quantitative tightening) underway, market liquidity is expected to remain challenging.





Sources: Bloomberg Finance L.P.; Haver Analytics; national data sources; and IMF staff calculations. Note: AEs = advanced economies; EMs = emerging markets. GFSR = Global Financial Stability Report.

Figure 1.2. Market-Implied Expectations of Policy Rates (Percent)



Sources: Bloomberg Finance L.P.; and IMF staff calculations. Note: GFSR = Global Financial Stability Report.